<section-header><section-header><section-header>

VRLA, Li-ion & Accessories Range Overview

The world's leading battery manufacturer



From the deep sea to outer space



The GS Yuasa Group consists of 65 subsidiaries and 33 affiliates in countries throughout the world.

For over 100 years, the GS Yuasa Group has continually contributed to economic development and the improvement of living standards through the development and manufacture of batteries, power supply systems and lighting equipment. We are a major force in the market as one of the world's leading manufacturers of industrial, automotive and motorcycle batteries. As a supplier of high performance power supply systems, we help ensure the reliability of social infrastructure. Responding to today's increasingly sophisticated needs our extensive range of next generation energy system lithium-ion batteries encompasses not only vehicle use but also products in a wide range of fields, from deep sea to aerospace, to meet the ever more sophisticated needs of the times.

Throughout its long history, the GS Yuasa Group has worked to create innovative technology. This commitment serves as the foundation for our continuing efforts to explore new possibilities in the field of electrical energy under a corporate vision expressed in the words "Innovation and Growth".

GS Yuasa Europe

- GS Yuasa Battery Europe Ltd. Ebbw Vale
- 2) GS Yuasa Battery Sales UK Ltd. Swindon
- 3 GS Yuasa Battery Germany GmbH. Düsseldorf
- GS Yuasa Battery France S.A. Lyon
- 5) GS Yuasa Battery Italy Srl. Milan
- 6 GS Yuasa Battery Iberia S.A. Madrid
- GS Yuasa Battery Manufacturing UK Ltd. Ebbw Vale



6

For over 30 years, GS Yuasa Battery Europe Ltd have been Europe's leading battery supplier.

From sales and distribution centres in Swindon, Milan, Lyon, Madrid and Düsseldorf, GS Yuasa supply European markets with an extensive range of high-quality energy storage and network stabilisation solutions.

Supported by experienced Quality Assurance, Technical Support, Marketing and Customer Service teams, our industry leading service and distribution network continues to set new standards in customer care, choice and year-round availability.


Furthermore, GS Yuasa can design and project manage custom battery systems.

Whatever the application, GS Yuasa have a solution to suit any requirements.

UK Manufacturing

GS Yuasa Battery Manufacturing UK Ltd is a large state of the art manufacturing facility in Ebbw Vale, Wales, UK. Production began at the site in 1982 and since then well over 80 million batteries have been produced ranging in capacity from 0.8 to 540 ampere hours.

Over 60% of products are exported, mainly within Europe. The facility produces four main product ranges - NPL, EN, ENL and SWL.









Common applications

Uninterruptible Power Supply (UPS)

Ranging in size from desk top units to large plant room installations, UPS's are a no-break backup power supply for essential equipment. Yuasa batteries can be sized to give the autonomy and load required for any project.

pically usec	:		
NPW	SW	ENL	SLR
RE	SWL	ENL FT	
REW	EN	Lithium	
	NPW RE	RE SWL	NPW SW ENL RE SWL ENL FT

Telecoms

Broadband, land line and mobile providers have equipment that needs battery backup power in the event of a mains failure. Whether in central systems or remote cabinets Yuasa batteries are trusted by providers worldwide.

Batteries typically used:

NP	REW	EN	FXH
NPL	SW	ENL	SLR
RE	SWL	ENL FT	

Renewable Energy

Solar, wind and wave energy is not always produced at times of maximum requirement. Yuasa batteries allow energy to be stored at times of low demand and then released into the grid when demand is high.

Batteries typically used:

NP	REC	ENL FT	SLE	Lithium
NPC	ENL	FXH	SLR	

Fire & Security

- 📣 🚯

A

17

Even the most advanced security systems are only as good as the backup batteries supporting them. When an emergency arises, Yuasa standby batteries can protect homes and businesses against crime and fire.

Batteries typically used:

NP NPL RE



Golf & Mobility



ን

Golf and mobility equipment requires batteries to be charged and then used to power the equipment. Yuasa produce specialised cyclic battery types to give maximum performance for hundreds of charge/discharge cycles.

Batteries typically used:

NPC REC

Emergency Lighting

Emergency lighting is required in commercial buildings. In the event of a mains failure, standby batteries provide light for safe evacuation. Yuasa NiCd, NiMH and VRLA batteries exceed common 3 hour run-time requirements.

Batteries typically used:

NP	NPL	NPC	REC	RE
ENL	ENL FT			

Energy Storage

Businesses are usually charged on peak power demand. Load-shedding allows large cost savings by charging batteries during low demand and injecting this stored energy back into business load at times of high demand.

Batteries typically used:

NPL	REC	ENL FT	SLE	Lithium
NPC	ENL	FXH	SLR	

Floor Cleaning & Aerial Access

Applications where deep discharges and harsh operating conditions are common, need a specialist battery solution. The Yuasa Pro-Spec range have excellent resilience against plate corrosion and deep discharge.

Batteries typically used:


Pro-Spec













Yuasa Industrial Batteries

To help with battery selection, and due to different application and operational requirements, every Yuasa industrial battery has been designated with a Eurobat classification or Yuasa cyclic life tag.

Eurobat is a European organisation that has produced a guide to VRLA batteries. Within this guide there are 4 design life categories. Yuasa has used the test methods as set out in an official standard, BS EN60896-21/21 to designate each battery range into one of the categories.





🔲 www.gs-yuasa.de

Yuasa's innovative website is mobile-ready and features the entire Yuasa range including specifications, part numbers and photographs. It also includes a range of downloadable brochures, resources, data sheets and guides and allows users to easily:

- Find the right battery and compare products
- Search for local distributors
- Access detailed technical information and guides
- Download dynamic technical data sheets
- Calculate UPS system size requirements
- Keep up to date with the latest from Yuasa

Features every Yuasa industrial, automotive and motorcycle product with full specifications and pictures.

	Tuese Technice	Cale Sheet		WIII	
1	San Printerson of	And Assess		Y Y	
9	States.	in L		YUASA	
	177	215			
	Start or Street and		Name of Street, or other		
	harrie	-	IB		
	and the second	113		88 J	
	Territoria and and and and and and and and and an	the second			
	Texture				
	10000000	Frank Technical D	aria Dheet		anne
	altare:	Sectors.			WY I
	Plant.	Statistics in the	more las	۷	MASA
	State of Lot of	Name of Concession, Name of Street, or other	Tana and		1000000
	Tanah di	22	22	NORTH OF	
	Manufactures Instructures	25	and the second	LE	
	And Address of the Owner of the	Name and Address of the Owner, Name and Address of the Owner, Name and Na	- 25	0.000	
	Colores St.	Transie.	-	CARDON.	
			21222		
- Sprine	and the second second	Press.	Time is	Service Co.	
	hand and	State of the second sec	1111	122	
				C.1-01	
		and the second strengt with	tions interes int		
1000	Manufacture I	in Caluman and	- C. C	A Designation of the local division of the l	e 👘
12FR	the met	Performance in succession			
		State of Concession, Name	-		
		Statement and statements	_	**	
- Constants	Sec.	COLUMN TWO IS NOT		The second se	Sec. 1
ter inn	-	Station of the Party of the Par		and the second division of the second divisio	and the second second
S. Fulles	100		5.0		
Contract of the second			200	and the second second second	
				A lot of the lot of th	
A DESCRIPTION OF A DESC			100		
	The second	Parallel State of		@X1	ð.,
	-	The state of the local division of the	-		-

NP Series Valve Regulated Lead-Acid Batteries



Features

- · Lead calcium grids for extended life
- Superb recovery from deep discharge
- Low discharge rate for long shelf life
- Absorbed glass mat (AGM) technology assures no free electrolyte
- High gas recombination efficiency •
- Multipurpose: Float or light cyclic use Can be used in any orientation excluding • continuous inverted use
- Application specific designs

Applications

Ideal for standby and light cyclic applications including:

- Fire and security systems
- **Emergency lighting** •
 - Solar and wind
- UPS •
- Toys



С

С

4

4

NP1-6661.00.93-51.042.554.50.2575.030.0A5NP1.2-6661.21.1-97.025.054.50.3160.036.0A1NP4-6664.03.7-70.047.0105.50.8720.0120A5NP7-6667.06.5-15134.097.51.3212.0210A1NP10-6610.09.2-15150.097.51.938.0300A1NP12-6612.011.1-15150.097.52.057.0360C1NP0.8-12120.80.74496.025.061.50.3518024.0H6NP1.2-12121.21.11-97.048.054.50.5811036.0A3NP2.3-12122.01.86-15020.089.00.768.060.0B7NP3.2-12122.32.1-17834.064.00.9565.069.0A1NP3.2-12122.01.86-17834.064.00.9565.069.0A3NP4.12123.22.9-13467.064.01.250.096.0A3NP4.12124.	Model Name	Nominal Voltage (Volts)	20-hr rate to 10.5V at 20°C (Ah)	10-hr rate to 10.8V at 20°C (Ah)	Watts per cell 10 min to 1.6VPC at 20°C (watts)	Length (±1)	Width (±1)	Overall Height (±2)	Weight - typical (kg)	Impedance at 1kHz mOhms	1 Second rate (Amps)	Terminal Type	Layout (see page 18)
NP4-6664.03.770.047.0105.50.8720.0120A5NP7-6667.06.515134.097.51.3212.0210A1NP10-66610.09.215150.097.51.938.0300A1NP12-66612.011.115150.097.52.057.0360C1NP0.8-12120.80.7496.025.061.50.3518024.0H66NP1.2-12120.80.7497.048.054.50.5811036.0A33.0NP2.3-1212121.197.048.054.50.5811036.0A31NP3.2-12122.01.860.741.5020.089.00.7768.069.0A31NP3.2-12122.32.117834.064.00.9565.069.0A31NP3.2-12123.22.117834.064.00.9565.069.0A31NP4.12123.03.117834.064.01.250.064.01.20A4.1NP3.2-12124.03.715165.097.51.252.223.021.0A<	NP1-6	6		0.93	-	51.0	42.5		0.25	75.0	30.0	A	5
NP7-6667.06.515134.097.51.3212.0210A1NP10-66610.09.2-15150.097.51.938.0300A1NP12-66612.011.1-15150.097.52.057.0360C1NP0.8-12120.80.74-96.025.061.50.3518024.0H66NP12-12121.21.1-97.048.054.50.5811036.0A33NP2-12122.01.86-15120.089.00.768.060.0B77NP2.3-12122.32.1-17834.064.00.9565.069.0A1NP3.2-12123.22.97.013467.064.00.9565.099.0A1NP3.2-12123.22.92.913467.064.01.250.096.0A3NP4.12123.22.93.22.93.22.950.096.0A3NP3.2-12123.23.22.93.22.93.22.93.03.03.1NP4.12123.22.93.23.23.23.23.23.23.23.23.23.23.23.23.2<	-				-								
NP10-66610.09.2-15150.097.51.938.0300A1NP12-66612.011.1-15150.097.52.057.0360C1NP0.8-12120.80.74-96.025.061.50.3518024.0H6NP12-12121.21.1-97.048.054.50.5811036.0A3NP2-12121.21.1-97.048.054.50.5811036.0A3NP2-12122.01.866.715020.089.00.768.060.0B7NP2.3-12122.32.1-17834.064.00.9565.069.0A1NP3.2-121232.02.1-17834.064.00.9565.069.0A3NP3.2-121232.02.1-13467.064.01.250.096.0A3NP4-12124.003.7-15198.097.54.0516.0360C4NP4-121212.011.1-15198.097.54.0516.0360C4NP17-12(1212.015.76.415198.097.54.0516.0360C4NP17-1212 </th <th></th> <th></th> <th></th> <th></th> <th>-</th> <th></th> <th></th> <th></th> <th></th> <th></th> <th></th> <th></th> <th></th>					-								
NP12-66612.011.1-15150.097.52.057.0360C1NP0.8-12120.80.74-96.025.061.50.3518024.0H6NP12-12121.21.1-97.048.054.50.5811036.0A3NP2-12122.01.86-15020.089.00.768.060.0B7NP2.3-12122.32.1-17834.064.00.9565.069.0A1NP3.2-12123.22.9-13467.064.01.250.096.0A3NP4.12123.22.9-13467.064.01.250.096.0A33NP4.12123.22.9-13467.064.01.250.096.0A33NP4.12123.22.9-13467.064.01.250.096.0A33NP4.12124.03.7-90.070.01061.7540.0120A1NP4.12124.03.7-90.070.01061.7540.0120A/C4NP1.121212.011.16.198.097.54.0516.036.0C4NP1.2 <t< th=""><th></th><th></th><th></th><th></th><th>-</th><th></th><th></th><th></th><th></th><th></th><th></th><th></th><th></th></t<>					-								
NP0.8-12120.80.74-96.025.061.50.3518024.0H6NP1.2-12121.21.1-97.048.054.50.5811036.0A3NP2.12122.01.86-15020.089.00.768.060.0B7NP2.3-12122.32.1-17834.064.00.9565.069.0A1NP3.2-12123.22.9-13467.064.01.250.096.0A3NP4.12123.22.9-13467.064.01.250.096.0A3NP4-12123.22.9-13467.064.01.250.096.0A3NP4.12123.22.9-13467.064.01.250.096.0A3NP4.12123.22.9-13467.064.01.250.096.0A3NP4.12124.03.7-90.070.01061.7540.0120A1NP7.12(L)1212.011.1-15195.097.52.223.0210A/C4NP17-12I1217.015.74.016.016.016.115.051.0D2NP18-12B1212.0 <th></th> <th></th> <th></th> <th></th> <th>-</th> <th></th> <th></th> <th></th> <th></th> <th></th> <th></th> <th></th> <th></th>					-								
NP1.2-12121.21.1-97.048.054.50.5811036.0A33NP2-12122.01.86-15020.089.00.768.060.0B7NP2.3-12122.32.1-17834.064.00.9565.069.0A1NP3.2-12123.22.9-13467.064.01.250.096.0A3NP4-12123.22.9-13467.064.01.250.096.0A3NP4-12123.22.9-13467.064.01.250.096.0A3NP4-12123.22.99.070.01061.7540.0120A3NP4-12124.03.7-90.070.01061.7540.0120A4NP7-12(L)127.06.4-15198.097.52.223.0210A/C4NP17-121212.011.1-15198.097.54.0516.0360C4NP18-12B1217.015.741615.051.051.051.050.022NP38-12I1238.035.3-166175125911.050.0D2NP38-12I1238.0 <th< th=""><th>-</th><th></th><th></th><th></th><th>-</th><th></th><th></th><th></th><th></th><th></th><th></th><th>-</th><th></th></th<>	-				-							-	
NP2-12 12 2.0 1.86 - 150 20.0 89.0 0.7 68.0 60.0 B 7 NP2.3-12 12 2.3 2.1 - 178 34.0 64.0 0.95 65.0 69.0 A 1 NP3.2-12 12 3.2 2.9 - 134 67.0 64.0 1.2 50.0 96.0 A 33 NP4-12 12 4.0 3.7 - 90.0 70.0 106 1.75 40.0 120 A 1 NP7-12(L) 12 7.0 6.4 - 151 65.0 97.5 2.2 23.0 210 A/C 4 NP12-12 12.0 11.1 - 151 98.0 97.5 4.05 16.0 360 C 4 NP17-12 12.0 11.1 - 151 98.0 97.5 4.05 16.0 36.0 C 4 N					-								
NP2.3-12 12 2.3 2.1 - 178 34.0 64.0 0.95 65.0 69.0 A 1 NP3.2-12 12 3.2 2.9 - 134 67.0 64.0 1.2 50.0 96.0 A 33 NP4-12 12 4.0 3.7 - 90.0 70.0 106 1.75 40.0 120 A 1 NP7-12(L) 12 7.0 6.4 - 151 65.0 97.5 2.2 23.0 210 A/C 4 NP12-12 12.0 11.1 - 151 98.0 97.5 4.05 16.0 360 C 4 NP17-12 12.0 11.1 - 151 98.0 97.5 4.05 16.0 360 C 4 NP17-12 12.0 11.1 - 181 76.0 167 6.1 15.0 510 D 2 2 NP1					-					-			
NP3.2-12 12 3.2 2.9 - 134 67.0 64.0 1.2 50.0 96.0 A 33 NP4-12 12 4.0 3.7 - 90.0 70.0 106 1.75 40.0 120 A 1 NP7-12(L) 12 7.0 6.4 - 151 65.0 97.5 2.2 23.0 210 A/C 4 NP12-12 12 12.0 11.1 - 151 98.0 97.5 4.05 16.0 360 C 4 NP17-12 12 17.0 15.7 - 181 76.0 167 6.1 15.0 360 C 4 NP17-12I 12 17.2 16.0 - 180 76.0 167 6.1 15.0 510 D 2 NP18-12B 12 24.0 22.3 - 166 175 125 9 11.0 500 D 2 <th></th> <th></th> <th></th> <th></th> <th>-</th> <th></th> <th></th> <th></th> <th></th> <th></th> <th></th> <th></th> <th></th>					-								
NP4-12 12 4.0 3.7 - 90.0 70.0 106 1.75 40.0 120 A 1 NP7-12(L) 12 7.0 6.4 - 151 65.0 97.5 2.2 23.0 210 A/C 4 NP12-12 12 12.0 11.1 - 151 98.0 97.5 4.05 16.0 360 C 4 NP17-12I 12 17.0 15.7 - 181 76.0 167 6.1 15.0 510 D 2 NP18-12B 12 17.2 16.0 - 180 76.0 167 6.2 15.0 540 G 2 NP24-12I 12 24.0 22.3 - 166 175 125 9 11.0 500 D 2 NP38-12I 12 38.0 35.3 - 197 165 170 14.2 9.0 500 D 2	-				-	-							
NP7-12(L) 12 7.0 6.4 - 151 65.0 97.5 2.2 23.0 210 A/C 4 NP12-12 12 12.0 11.1 - 151 98.0 97.5 4.05 16.0 360 C 4 NP17-12 12 17.0 15.7 - 181 76.0 167 6.1 15.0 510 D 2 NP18-12B 12 17.2 16.0 - 180 76.0 167 6.2 15.0 540 G 2 NP18-12B 12 24.0 22.3 - 180 76.0 167 6.2 15.0 540 G 2 NP24-12I 12 24.0 22.3 - 166 175 125 9 11.0 500 D 2 NP38-12I 12 38.0 35.3 - 197 165 170 14.2 9.0 500 D 2 <th></th> <th></th> <th></th> <th></th> <th>-</th> <th></th> <th></th> <th></th> <th></th> <th></th> <th></th> <th></th> <th></th>					-								
NP12-12 12 12.0 11.1 - 151 98.0 97.5 4.05 16.0 360 C 4 NP17-12I 12 17.0 15.7 - 181 76.0 167 6.1 15.0 510 D 2 NP18-12B 12 17.2 16.0 - 180 76.0 167 6.2 15.0 540 G 2 NP24-12I 12 24.0 22.3 - 166 175 125 9 11.0 500 D 2 NP38-12I 12 38.0 35.3 - 197 165 170 14.2 9.0 500 D 2					-								
NP17-12l 12 17.0 15.7 - 181 76.0 167 6.1 15.0 510 D 2 NP18-12B 12 17.2 16.0 - 180 76.0 167 6.2 15.0 540 G 2 NP24-12I 12 24.0 22.3 - 166 175 125 9 11.0 500 D 2 NP38-12I 12 38.0 35.3 - 197 165 170 14.2 9.0 500 D 2					-								
NP18-12B 12 17.2 16.0 - 180 76.0 167 6.2 15.0 540 G 2 NP24-12I 12 24.0 22.3 - 166 175 125 9 11.0 500 D 2 NP38-12I 12 38.0 35.3 - 197 165 170 14.2 9.0 500 D 2					-								
NP24-12I 12 24.0 22.3 - 166 175 125 9 11.0 500 D 2 NP38-12I 12 38.0 35.3 - 197 165 170 14.2 9.0 500 D 2					-								
NP38-12I 12 38.0 35.3 - 197 165 170 14.2 9.0 500 D 2	-												
					-				-	-			
NP65-121 12 65.0 60.5 - 350 166 174 23.0 7.0 800 F 2					-								
		12	65.0	60.5	-	350	166	174	23.0	7.0	800	E	2
	NPH & NPW Series High Rate NP Batteries												
NPH2-12FR 12 2.1 2.0 - 68.0 51.0 88.0 0.84 66.0 60.0 A 2	NPH2-12FR	12	2.1	2.0	-	68.0	51.0	88.0	0.84	66.0	60.0	A	2
NPH5-12(FR) 12 5.0 4.8 34.0 90.0 70.0 106 1.85 25.0 150 C 1	NPH5-12(FR)	12	5.0	4.8	34.0	90.0	70.0	106	1.85	25.0	150	С	1

HR

NPH12-12

NPW45-12

12

12

12.0

8.5

11.1

7.42

70.0

40.0

151

151

98.0

65.0

97.5

97.5

4.1

2.7

16.0

24.0

360

105

RE Series Valve Regulated Lead-Acid Batteries



HIGH	RATE
н	R/

RE5-12

RE12-12

.....

RE7-12L(FR)

REW Series											
High Rate RE Batteries											
REW45-12	12	8.0	6.96	151	64.0	97.5	2.7	24.0	105	С	4

70.0

65.0

98.0

106

97.5

97.5

1.96

2.75

4.15

90.0

151

151

Yuasa NP Series

NON-SPILLABLE DESIGNED FOR STANDBY USE VdS No. G189099

Europe's leading standby batteries

12

12

12

5.0

7.0

12.0

4.6

6.2

10.56



Pb

www.yuasaeurope.com

The original and most reliable NP VRLA battery

42.0

35.0

15.0

120

105

180

А

С

С

1

4

4

- Dependable standby & light cyclic power
- Yuasa quality, reliability & performance

NPL Series Valve Regulated Lead-Acid Batteries



Features

- Low discharge rate for long shelf life
- Absorbed glass mat (AGM) technology assures no free electrolyte
- High gas recombination
 efficiency
- Maintenance free
- Flame retardant to (UL94) HBØFR option flame retardant to
- FR option fiame retardant to UL94:VØ (oxygen index 30)
- Manufactured in factories that comply with ISO 9001

- Complies with
 BS EN60896-21+22

Applications

- Security and Fire
- Emergency Lighting
- Telecoms
- UPS



		Cap	acity		Dime	ensions	(mm)						
Model Name	Nominal Voltage (Volts)	20-hr rate to 10.5V at 20°C (Ah)	10-hr rate to 10.8V at 20°C (Ah)	Watts per cell 10 min to 1.6VPC at 20°C (watts)	Length (±1)	Width (±1)	Overall Height (±2)	Weight - typical (kg)	Impedance at 1kHz mOhms	1 Second rate (Amps)	Terminal Type	Layout (see page 18)	Torque (Nm)
NPL24-12I	12	24.0	21.1	93.2	166	175	125	9.0	9.5	500	D	2	2.5
NPL38-12I	12	38.0	33.4	147.5	197	165	170	14.0	7.5	500	D	2	2.5
NPL65-12I	12	65.0	57.2	252.4	350	166	174	23.0	5.0	800	E	2	4.8
NPL78-12IFR	12	78.0	68.6	302.9	380	166	174	27.5	4.5	800	F	2	6.0
NPL100-12	12	100	88.0	388.4	407	172	240	39.0	4.0	1000	I	1	16.5
NPL130-6IFR	6	130	114.4	504.9	350	166	174	23.0	2.5	500	E	5	4.8
NPL200-6	6	200	176	776.8	398	176	250	39.0	1.3	1500		5	16.5



SWL Series Valve Regulated Lead-Acid Batteries



Features

- Excellent high rate discharge efficiency, typically 40% higher than equivalent standard product Low discharge rate for long shelf
- •
- Absorbed glass mat (AGM) technology assures no free electrolyte
- High gas recombination efficiency
- Maintenance free
- Standard case material is flame retardant to (UL94) HBØ

- FR option flame retardant to
- UL94:VØ (oxygen index 30) Manufactured in factories that comply with ISO9001 Complies with BS EN60896-21+22

- ApplicationsUPS
- All other high rate discharge applications



		Сара	acity		Dime	ensions	(mm)						
Model Name	Nominal Voltage (Volts)	20-hr rate to 10.5V at 20°C (Ah)	10-hr rate to 10.8V at 20°C (Ah)	Watts per cell 10 min to 1.6VPC at 20°C (watts)	Length (±2)	Width (±2)	Overall Height (±2)	Weight - typical (kg)	Impedance at 1kHz mOhms	1 Second rate (Amps)	Terminal Type	Layout (see page 18)	Torque (Nm)
SW200	12	6.2	5.8	33.0	151	51.0	97.5	2.5	18.0	100	A+C	4	-
SW280	12	7.8	7.0	47.0	151	65.0	97.5	2.6	14.0	150	С	4	-
SWL750(FR)	12	25.0	22.9	128	166	175	125	9.8	8.5	500	D	2	2.5
SWL780V(FR)	12	28.8	24.5	130	166	125	175	10.1	8.5	500	D	2	2.5
SWL1100(FR)	12	40.6	39.6	200	197	165	170	14.5	7.5	500	D	2	2.5
SWL1800(FR)	12	57.6	55.0	329	216	168	223	23.0	6.0	800	E	1	4.8
SWL1850(FR)	12	74.0	66.0	319	350	166	174	23.8	4.4	800	E	2	4.8
SWL1850-6(FR)	6	148	132	-	350	166	174	23.8	1.8	500	E	5	4.8
SWL2250(FR)	12	86.0	76.0	375	380	166	174	28.0	3.6	800	F	2	6.0
SWL2300E(FR)	12	80.0	78.0	400	261	168	225	28.0	5.0	800	E	1	4.8
SWL2500E(FR)	12	93.6	91.4	417	305	168	225	32.0	4.0	1000	E	1	4.8
SWL2500TFR	12	93.6	91.4	417	305	173	223	32.0	4.0	1000	E	1	4.8
SWL2500-6(FR)	6	184	180	867	297	168	231.5	32.5	1.7	1500	E	5	6.0
SWL3300(FR)	12	110.2	102	550	350	168	225	37.5	3.5	1100	F	1	6.0
SWL3800(FR)	12	135	124	701	350	173	272	48.0	3.0	1200	F	1	6.0
SWL4250FR	12	150	140	708	341	173	281	49.0	2.7	1200	F	1	6.0



EN Series Valve Regulated Lead-Acid Batteries



Features

- Unique mix and match parallel assembly allows extensive variations to network capacity
- Low discharge rate for long
- shelf life
 Absorbed glass mat (AGM) technology assures no
- free electrolyteHigh gas recombination efficiency

- Maintenance free
- Fully compliant with BS EN60896-21+22
- Case material ABS flame retardant UL94:VØ

Applications

- UPS
- Telecoms
- Emergency lighting



		Сар	acity		Dime	ensions	(mm)						
Model Name	Nominal Voltage (Volts)	20-hr rate to 10.5V at 20°C (Ah)	10-hr rate to 10.8V at 20°C (Ah)	Watts per cell 10 min to 1.6VPC at 20°C (watts)	Length (±2)	Width (±2)	Overall Height (±2)	Weight - typical (kg)	Impedance at 1kHz mOhms	1 Second rate (Amps)	Terminal Type	Layout (see page 18)	Torque (Nm)
EN80-6	6	86.4	81.6	336.1	200	208	238	23.0	2.0	1000	F	8	6.0
EN100-4	4	108	102	420.1	200	208	238	17.5	1.5	1000	F	8	6.0
EN100-6	6	108	102	420.1	200	208	238	23.0	2.0	1000	F	8	6.0
EN160-4	4	172.8	163.2	672.2	206	210	240	24.0	1.0	1500	F	10	6.0
EN160-6	6	172.8	163.2	672.2	305	210	240	35.0	1.5	1500	F	9	6.0
EN180-6	6	193	181.4	767.7	305	210	240	38.0	0.5 (single cell)	1500	F	9	6.0
EN320-2	2	345.6	326.4	1344.4	206	210	240	24.0	0.5 (single cell)	3000	F	10	6.0
EN480-2	2	518.4	489.6	2016.7	305	210	240	35.0	0.5 (single cell)	4500	F	11	6.0
EN540-2	2	579	544.2	2303.1	305	210	240	38.0	0.5 (single cell)	4500	F	11	6.0



ENL Series Valve Regulated Lead-Acid Batteries



Features

- assembly allows extensive variations to network capacity
 Low discharge rate for long
- technology assures no free electrolyte

- BS EN60896-21+22 Case material ABS flame

Applications

- Emergency lighting Renewable



		Сара	acity		Dime	ensions	(mm)						
Model Name	Nominal Voltage (Volts)	20-hr rate to 10.5V at 20°C (Ah)	10-hr rate to 10.8V at 20°C (Ah)	Watts per cell 10 min to 1.6VPC at 20°C (watts)	Length (±1)	Width (±1)	Overall Height (±2)	Weight - typical (kg)	Impedance at 1kHz mOhms	1 Second rate (Amps)	Terminal Type	Layout (see page 18)	Torque (Nm)
ENL100-6	6	108	102	399.1	200	208	238	23.0	2.0	1000	F	8	6.0
ENL160-6	6	172.8	163.2	638.6	305	210	240	35.0	1.5	1500	F	9	6.0
ENL320-2	2	345.6	326.4	1277.2	206	210	240	24.0	0.5 (single cell)	3000	F	10	6.0
ENL480-2	2	518.4	489.6	1915.8	305	210	240	35.0	0.5 (single cell)	4500	F	11	6.0
ENL100-12FT	12	108	102	N/A	558	125	235	41.0	7.5	500	F	3	6.0



FXH Series Valve Regulated Lead-Acid Batteries



Features

- maintenance Low discharge rate for long shelf life
- Absorbed glass mat (AGM) technology assures no free electrolyte
- High gas recombination efficiency
- Maintenance free

- Case material ABS flame retardant UL94:VØ
- BS EN60896-2 compliant

- ApplicationsUPSTelecomsEmergency lighting



		Сара	acity		Dime	nsions	(mm)						
Model Name	Nominal Voltage (Volts)	20-hr rate to 10.5V at 20°C (Ah)	10-hr rate to 10.8V at 20°C (Ah)	Watts per cell 10 min to 1.6VPC at 20°C (watts)	Length (±3)	Width (±3)	Overall Height (±3)	Weight - typical (kg)	Impedance at 1kHz mOhms	1 Second rate (Amps)	Terminal Type	Layout (see page 18)	Torque (Nm) Terminal / Adaptor
FXH45-12IFR	12	46.4	44.6	184.3	278	103	197	15.0	4.7	400	E/D	3	5.4/3
FXH90-12IFR	12	96.8	89.8	335	395	105	255	30.0	3.4	540	F/E	3	11.9/5.4
FXH100-12IFR	12	101.2	98.4	396	508	106	236	34.9	3.5	540	E/E	3	5.4/5.4
FXH100S-12IFR	12	110.4	100	396	395	106	290	34.0	3.5	600	F/E	3	11.9/5.4
FXH140-12IFR	12	164.6	154	595.4	556	123	295	51.0	2.7	540	F/E	3	11.9/5.4
FXH155-12IFR	12	165.6	155	509	415	174	258	50.5	2.8	930	E	3	5.4/N/A
FXH165-12IFR	12	197	177	591	556	125	317	56.0	2.8	990	F/E	3	11.9/5.4
FXH185-12IFR	12	196	187	632.6	556	125	317	60.7	2.5	1000	F/E	3	11.9/5.4
FXH190-12IFR	12	210	200	782	604	123	320	67.0	2.5	1000	F/E	3	11.9/5.4
FXH200-12IFR	12	234.8	229	847	520	243	203	70.6	2.1	1000	F	3	11.9/N/A

90° FXH Terminal Adaptors

for telecoms use

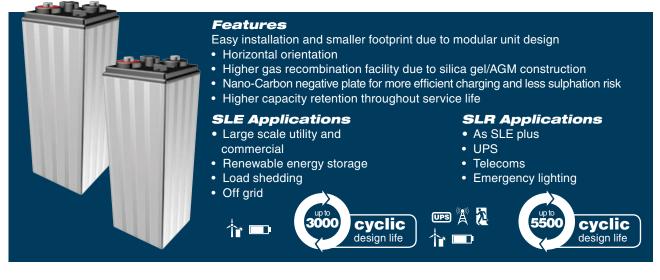
	Battery Terminal	90° Adaptor
FXH45-12IFR	M6	M5
FXH90-12IFR	M8	M6
FXH100-12IFR	M6	M6
FXH100S-12IFR	M8	M6
FXH140-12IFR	M8	M6
FXH155-12IFR	M6	N/A
FXH165-12IFR	M8	M6
FXH185-12IFR	M8	M6
FXH190-12IFR	M8	M6
FXH200-12IFR	M8	N/A





SLE & SLR Series

Larger Cyclic Batteries



Model	Nominal Capacity	Nominal	Cycle Life at Depth of Discharge (DoD)				
Name	10-hr rate (Ah)	Voltage (Volts)	50%	70%			
SLE-500	500	2	3000	2000			
SLE-1000	1000	2	3000	2000			
SLR-1000	1000	2	5500	5000			

Model Name	Length (mm)	Width (mm)	Total Height (mm)	Weight (kg)
SLE-500	156	171	492	34.0
SLE-1000	287	165	493	64.0
SLR-1000	287	165	493	67.0





REC Series Premium VRLA Cyclic Batteries



Features

- Double cycle life when compared to

- Double cycle life when compared to standard VRLA Durability for deep discharge Modern construction to considerably prolong service life Low discharge rate for long shelf life Maintenance free Absorbed glass mat (AGM) technology assures no free electrolyte electrolyte
- High gas recombination efficiency

ApplicationsGolf and Mobility

YUAS

91

- Renewable energy Professional tools Automatic guided vehicles Emergency lighting Measuring instruments
- •



		Сара	acity		Dime	nsions	(mm)						
Model Name	Nominal Voltage (Volts)	20-hr rate to 10.5V at 20°C (Ah)	10-hr rate to 10.8V at 20°C (Ah)	Watts per cell 10 min to 1.6VPC at 20°C (watts)	Length (±3)	Width (±3)	Overall Height (±3)	Weight - typical (kg)	Impedance at 1kHz mOhms	1 Second rate (Amps)	Terminal Type	Layout (see page 18)	Torque (Nm)
REC10-12	12	10.0	9.3	51.8	151	65.0	115.5	3.2	17.6	150	С	4	N/A
REC12-12	12	12.0	11.2	68.0	151	98.0	97.5	4.2	11.8	180	С	4	N/A
REC14-12	12	13.0	11.9	78.3	151	98.0	97.5	4.2	10.1	195	С	4	N/A
REC22-12B / I	12	22.0	19.7	120.8	181	76.2	167	6.2	8.2	330	G/D	2	2.0-3.0
REC26-12I	12	26.0	23.5	145	166	175	125	9.0	8.8	330	D	2	2.0-3.0
REC36-12I	12	36.0	32.0	166.7	196	130	169	11.2	8.7	360	D	1	2.0-3.0
REC50-12I	12	50.0	40.0	233	197	165	175	15.3	5.7	400	D	2	2.0-3.0
REC80-12I	12	80.0	74.0	404	259	168	212.5	27.0	4.7	480	E	1	3.9-5.4

Pb

REC & NPC Carrying Cases

Model	Description
GB 12210	Carrying case for REC22-12B / I
GB 12260	Carrying case for REC26-12 & NPC24-12I
GB 12360	Carrying case for REC36

YUASA

91

UASA

Pb



Pb

UASA

R

Pb

NPC VRLA Cyclic Batteries

ይ. 🕾 🖇 🔁 📼

Xa

Features

- Double cycle life when compared to standard VRLA
- Durability for deep discharge
- Modern construction to considerably prolong service life Low discharge rate for long shelf life
- Maintenance free
- Absorbed glass mat (AGM) technology assures no free electrolyte
- High gas recombination efficiency

Applications

- Golf and Mobility
- Solar and wind
- Renewable energyProfessional tools
- Automatic guided vehicles
- Emergency lighting
- Measuring instruments

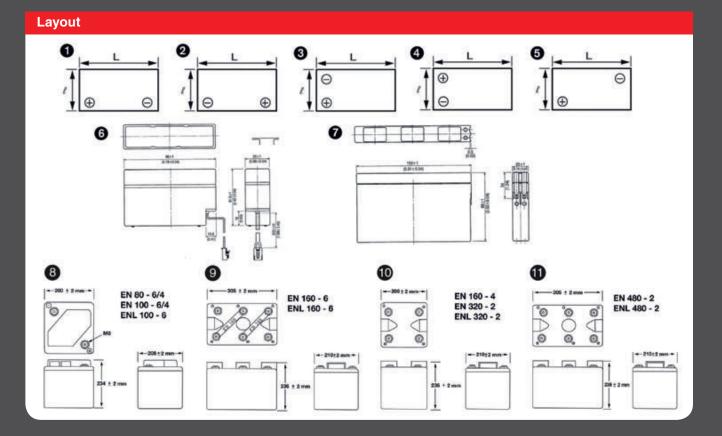


		Cap	acity	Dim	ensions	(mm)					
Model Name	Nominal Voltage (Volts)	20-hr rate to 10.5V at 20°C (Ah)	10-hr rate to 10.8V at 20°C (Ah)	Length (±3)	Width (±3)	Overall Height (±3)	Weight - typical (kg)	Impedance at 1kHz mOhms	1 Second rate (Amps)	Terminal Type	Layout (see page 18)
NPC24-12I	12	24.0	21.1	166	175	125	9.0	9.5	500	D	2
NPC38-12I	12	38.0	33.4	197	165	170	14.2	7.5	500	D	2

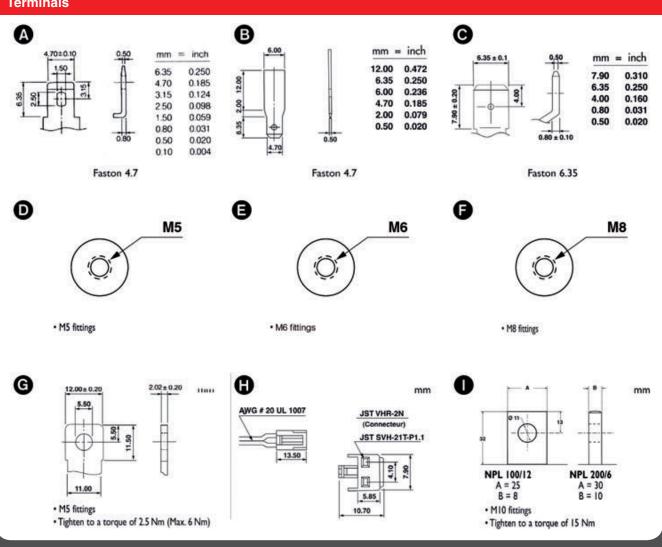




Layout & Terminal Diagrams



Terminals



Lithium Series GS Yuasa LIM Li-ion Batteries



Features

- Advanced maximum reliability system design
- Built in battery monitoring unit (ACS) constantly monitors the condition of each cell
- Outstanding cycle life of up to 5,000 cycles at 100% discharge
- High Charge-Discharge density capable of currents up to 600A
- Maintenance free
- Safe materials used
- in design and production

Applications

- High energy industrial systems
- UPS
- Energy storage
- Smart Grid
- AGV traction power



								Dime	Dimensions (mm)			
Model Name	Nominal Voltage (Volts)	Operating Voltage Range (Volts)	Capacity 1-hr rate to 22.0V @ 25° C (Ah)	Charge Current Continuous (Amps)	Maximum Current Continuous (Amps)	Discharge Current Continuous (Amps)	Maximum Discharge Current (Amps)	Length (±3)	Width (±3)	Height (±3)	Weight (kg)	Cycles
LIM25H-8S1-F1	28.8	22.0 - 33.6	25.0	100	600 (14s)	100	600 (14s)	440	219	128	17.5	20000
LIM25H-8S2-F2	28.8	22.0 - 33.6	25.0	100	600 (14s)	100	600 (14s)	440	219	128	17.5	20000
LIM25H-12S1-F1	43.2	33.0 - 50.4	25.0	100	600 (14s)	100	600 (14s)	620	219	128	28.0	20000
LIM25H-12S1-F2	43.2	33.0 - 50.4	25.0	100	600 (14s)	100	600 (14s)	617	219	128	27.5	20000
LIM5H-10P1-W1	36.0	24.0 - 42.0	5.0	50.0	200 (3s)	50	200 (3s)	245	131	110	4.5	20000
LIM40E-13T1	38.0	35.8 - 53.3	38.0	40.0	100 (60s)	40	600 (60s)	385	450	130	28.0	11000
LIM50EN-8S2-F2	29.6	22.0 - 32.8	47.5	50.0	125 (60s)	200	300 (60s)	440	219	128	17.0	11000
LIM50EN-12S2-F2	44.4	33.0 - 49.2	47.5	50.0	125 (60s)	200	300 (60s)	617	219	128	27.0	11000
LIM50E-7G-C1	25.9	19.3 - 28.7	47.5	50.0	125 (60s)	200	300 (60s)	412	180	135	15.0	7500









Li-ion Battery Control Modules (LiBM)

- Monitors and controls the operation of up to 26 lithium ion modules
- Multiple LiBMs can be networked for larger system integration
- Provides full access to all cell data via RS485 and CANbus 2.0b ports
- 16 cell and monitoring system functions are checked continuously
- Status thresholds are configurable for all monitored parameters
- Warning and alarm outputs configurable via relay and opto-isolated NO and NC contacts
- State of Charge measured by voltage and current analysis
- On-board data logging capability
- Low power consumption at 24Vdc

Pro-Spec Multiple Purpose Deep Cycle Batteries



Features

- Deep cycle
- Vibration resistant
- Easy maintenance vent caps
- AGM/porous rubber separator construction to resist corrosion and reduce electrical resistance
- Enhanced life cycle compared to competitors
- Two terminal types available
- Extended service life

Applications

- Electric vehicles including:
- Golf carts
- Mobility vehicles
- Warehouse equipment including:
- Fork lifts
- Access platforms
- Floor cleaners



		Сар	acity			Weight				
Туре	Model Name	@25A (Mins)	@75A (Mins)	5HR (Ah)	20HR (Ah)	Length	Width	Height	Terminal Height	(kg)
	DCB605-6	383	105	175	210	259	179	245	273	27.0
Deep Ovela CV	DCB105-6	447	115	185	225	259	179	245	273	28.6
Deep Cycle 6V	DCB125-6	488	132	195	240	259	179	245	273	30.7
	DCB145-6	530	145	215	260	259	179	264	292	33.0
	DCB875-8	295	75	145	170	262	181	245	273	29.0
Deep Cycle 8V	DCB890-8	340	90	155	190	262	181	245	273	31.6
	DCB8125-8	425	110	190	240	262	181	283	311	37.6
Deep Cycle 12V	DCB1275-12	290	70	125	150	329	181	245	276	37.5

Available terminal types: DT -Dual Terminal CT -ET -Embedded Terminal CONSTRUCTION CONSTRU

* Suggested cyclic life based on $0.25 C_{\rm 5}$ 3 hour discharge - $0.18 C_{\rm 5}$ hour charge

Racking & Site Services

Yuasa Technical Department







The GS Yuasa Battery Germany GmbH Technical Department provides a full battery design and quotation service, including: • Battery sizing

- Open style or cladded racks, cubical design & supply
- Gas & heat calculations
- AutoCAD drawings
- Battery system testing

To discuss your project or requirements please contact us on +49 (0)211 41790-0 or info@gs-yuasa.de

Battery Sizing

Utilising Yuasa's range of VRLA batteries, the latest design software and extensive technical expertise, our engineers will find the best battery solution tailored to your requirements.

Battery Containment

GS Yuasa have a full complement of battery racking solutions available. Our popular open or cladded steel flat pack racking can be built to specification. Options including colour, tier heights, leg extensions, seismic strengthening and many more.

Gas & Heat

We can provide full calculations relating to heat output and hydrogen gas emissions of any Yuasa battery system.

Drawings

Using AutoCAD software, our engineers can provide detailed rack and battery layout drawings for your project.

Install

GS Yuasa can quote for and arrange battery installation and commissioning. Our trained engineers and over 30 years of industrial battery experience will ensure your project goes smoothly.

System Testing

We offer a full battery testing service for battery installations of all sizes. Measuring every battery for impedance and voltage, a detailed report with findings and recommendations will be issued once completed.



Yu-Power® Intelligent Chargers



Yu-Power® intelligent chargers utilise multi-stage proportional timing technology to ensure safe and efficient lead acid battery charging.

Proportional timing during the bulk charging mode ensures the best balance of maximum state of charge, without damaging the battery before switching to the float charging mode.

Once in float charge mode the charger will charge the battery and maintain it at 100% state of charge whilst using an ECO mode to save power.

YPC2A12	Yu-Power 2A 12V Charger - UK/Euro Plug c/w YPCCLIPMC
YPC4A12	Yu-Power 4A 12V Charger - UK/Euro Plug c/w YPCCLIP
YPC4A24	Yu-Power 4A 24V Charger - UK/Euro plug c/w YPCCLIP
YPC8A12	Yu-Power 8A 12V charger - UK/Euro Plug c/w YPCCLIP
YPCTESTMC	Yu-Power LED Battery Tester (trailer plug c/w YPCRINGMC)



Battery Temperature Monitoring System YPCBM1

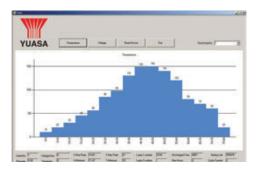


Hardware

- Continual monitoring with hourly logging of temperature and voltage
- 7.5 years of 1 hour rolling data storage
- Readable data set via 2.5mm output socket (lead available separately part code YPCBL1)
- Optional equipment available to allow for live working
- Unit dimensions: 40mm (±1) x 40mm (±1) x 14mm (±0.5)

Software

- Configurable to requirement
- Encoded against corruption
- Exportable to master documentation for further analysis
- Exportable to graphic displays
- Common file formats (.xls, .csv, plain text)



YUASA BATTERY We power the world!



Reliability, quality & performance

Discover more at www.gs-yuasa.de



Cat. No.	YUA 5075	03/18
	E. & O. E.	



www.gs-yuasa.de

GS YUASA Battery Germany GmbH

Wanheimer Straße 47 • 40472 Düsseldorf • Germany Telefon: +49 (0)211 41790 -0 • Fax: +49 (0)211 41790 -11 E-Mail: info@gs-yuasa.de

A **GSYUASA** Group Company